

# **Grease Pump System**

312863C

FΝ

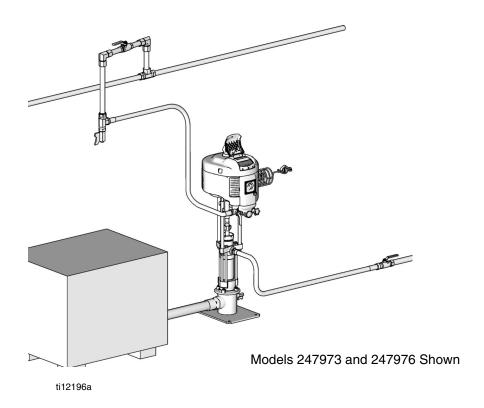


### Important Safety Instructions

Read all warnings and instructions in this manual. Save these instructions.

See supplied pump and motor manuals for important Safety and Warnings information and installation, operation and service instructions for those components.

See page 2 for model information, including maximum working pressure.





# **Models**

### **NOTICE**

To prevent damage to Data Trak soft key buttons, do not press the buttons with sharp objects such as pens, plastic cards, or fingernails.

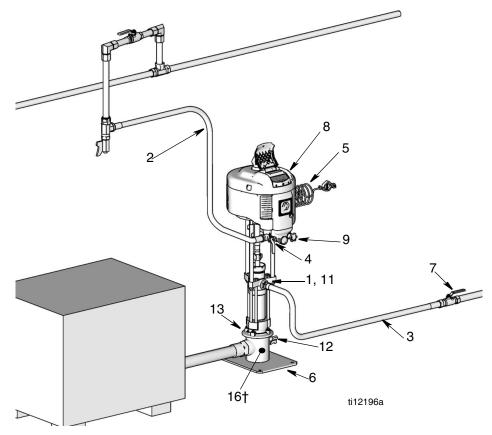
| Modele with Deta Trek |                       |                             |                       |                          |     | Maximum Working Pressure |      |      |      |       |  |  |
|-----------------------|-----------------------|-----------------------------|-----------------------|--------------------------|-----|--------------------------|------|------|------|-------|--|--|
|                       | Models with Data Trak |                             |                       |                          |     |                          | Air  |      |      | Fluid |  |  |
| Part<br>No.           | Description           | NXT<br>Air<br>Motor<br>Size | Lower<br>Size<br>(cc) | Floor<br>Stand or<br>RAM | psi | МРа                      | bar  | psi  | MPa  | bar   |  |  |
| 247973                | 14:1 Check-Mate       | 3400                        | 500                   | Floor Stand              | 100 | 0.7                      | 7.0  | 1400 | 9.6  | 96.5  |  |  |
| 247974                | 29:1 Check-Mate       | 3400                        | 250                   | Floor Stand              | 100 | 0.7                      | 7.0  | 2900 | 20   | 200   |  |  |
| 247975                | 63:1 Check-Mate       | 3400                        | 100                   | Floor Stand              | 72  | 0.5                      | 4.9  | 4500 | 31   | 310   |  |  |
| 247976                | 26:1 Check-Mate       | 6500                        | 500                   | Floor Stand              | 100 | 0.7                      | 7.0  | 2600 | 18   | 179.2 |  |  |
| 247977                | 55:1 Check-Mate       | 6500                        | 250                   | Floor Stand              | 100 | 0.7                      | 7.0  | 5500 | 38   | 380   |  |  |
| 247978                | 68:1 Check-Mate       | 6500                        | 200                   | Floor Stand              | 78  | 0.54                     | 5.38 | 5300 | 36.5 | 365.4 |  |  |
| 247979                | 14:1 Check-Mate       | 3400                        | 500                   | RAM                      | 100 | 0.7                      | 7.0  | 1400 | 9.6  | 96.5  |  |  |
| 247980                | 63:1 Check-Mate       | 3400                        | 100                   | RAM                      | 72  | 0.5                      | 4.9  | 4500 | 31   | 310   |  |  |
| 247981                | 68:1 Check-Mate       | 6500                        | 200                   | RAM                      | 78  | 0.54                     | 5.38 | 5300 | 36.5 | 365.4 |  |  |

|             | Modele without F                        | Maximum Working Pressure    |                       |                          |     |      |      |      |      |       |  |  |
|-------------|---|-----------------------------|-----------------------|--------------------------|-----|------|------|------|------|-------|--|--|
|             | Models without Data Trak, with De-Icing |                             |                       |                          |     |      | Air  |      |      | Fluid |  |  |
| Part<br>No. | Description                             | NXT<br>Air<br>Motor<br>Size | Lower<br>Size<br>(cc) | Floor<br>Stand or<br>RAM | psi | MPa  | bar  | psi  | MPa  | bar   |  |  |
| 24E006      | 14:1 Check-Mate                         | 3400                        | 500                   | Floor Stand              | 100 | 0.7  | 7.0  | 1400 | 9.6  | 96.5  |  |  |
| 24E008      | 29:1 Check-Mate                         | 3400                        | 250                   | Floor Stand              | 100 | 0.7  | 7.0  | 2900 | 20   | 200   |  |  |
| 24E010      | 63:1 Check-Mate                         | 3400                        | 100                   | Floor Stand              | 72  | 0.5  | 4.9  | 4500 | 31   | 310   |  |  |
| 24E007      | 26:1 Check-Mate                         | 6500                        | 500                   | Floor Stand              | 100 | 0.7  | 7.0  | 2600 | 18   | 179.2 |  |  |
| 24E009      | 55:1 Check-Mate                         | 6500                        | 250                   | Floor Stand              | 100 | 0.7  | 7.0  | 5500 | 38   | 380   |  |  |
| 24E011      | 68:1 Check-Mate                         | 6500                        | 200                   | Floor Stand              | 78  | 0.54 | 5.38 | 5300 | 36.5 | 365.4 |  |  |

2 312863C

# **Setup and Parts**

Models: 247973 and 24E006 14:1, 247976 and 24E007 26:1- Floor Stand



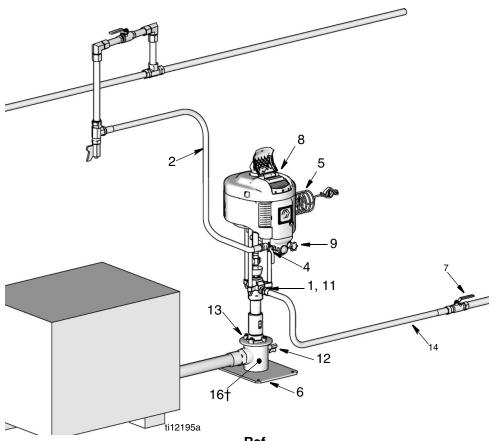
| Ref. |          |                                     |      | Ref.<br>No. | Part No. Description                             | Qty |
|------|----------|-------------------------------------|------|-------------|--|-----|
| No.  | Part No. | Description                         | Qty. | 8           | P14MCS PUMP, 14:1, 3400/500 CS SD,               | 1   |
| 1    | 160022   | FITTING, union, adapter 90°,        | 1    |             | model 247973                                     |     |
|      |          | model 247973                        |      |             | P26MCS PUMP, 26:1, 6500/500 CS SD,               | 1   |
|      | 116648   | FITTING, swivel, 1" MXF, model      | 1    |             | model 247976                                     |     |
|      |          | 247976                              |      |             | P14DCS PUMP, 14:1, 3400/500 CS SD,               | 1   |
| 2    | 208610   | HOSE, air, coupled, 6-foot          | 1    |             | model 24E006                                     |     |
| 3    | 115042   | HOSE, fluid, coupled, 6 foot, model | 1    |             | P26DCS PUMP, 26:1, 6500/500 CS SD,               | 1   |
|      |          | 247973                              |      |             | model 24E007                                     |     |
|      | 244657   | HOSE, fluid, coupled, 6 foot, model | 1 1  | 9           | NXT011 CONTROL, air integrated, locking          | 1   |
|      |          | 247976                              |      | 11          | 116650 COUPLING, 1" x 1-1/2"                     |     |
| 4    | 157785   | FITTING, air, swivel                | 1    | 12          | 208390 VALVE, ball                               | 1   |
| 5    | 244524   | WIRE, ground, assembly, with        | 1    | 13          | 222776 KIT, repair, mounting (4.5 cm)            | 1   |
|      |          | clamp                               |      | 16†         | CE Identification label                          | 1   |
| 6    | 223952   | ADAPTER, pump                       | 1    |             |  |     |
| 7    | 512152   | VALVE, ball, 1" NPT(F), model       | 1    |             |  |     |
|      |          | 247973                              |      | †           | Attention: To comply with CE directives, the     |     |
|      | 116471   | VALVE, ball, 1" FBE, model 247976   | 3 1  |             | identification label must be affixed to the floo | r   |
|      |          |                                     |      |             |  | •   |

312863C 3

stand as shown. Permanently mark the date of

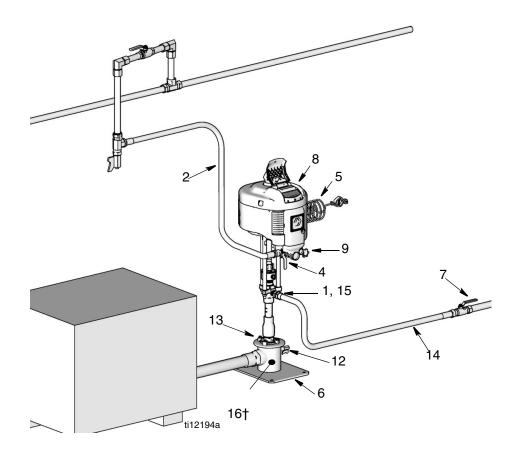
assembly on the label.

Models: 247974 and 24E008 29:1, 247977 and 24E009 55:1, 247978 and 24E011 68:1- Floor Stand



| Ref.   |          |  |      | Ref.      |  |
|--------|----------|--|------|-----------|--|
| No.    | Part No. | Description  | Qty. | No.       | Part No. Description Qty.  |
| 1      | 116648   | FITTING, swivel, 1" MXF, model 247974              | 1    |           | P68DCS PUMP, 68:1, 6400/200 CS, SD, model 24E011   |
|        | 115262   | FITTING, elbow, adapter 90°, model 247977, 247978  | 1    | 9         | NXT011 CONTROL, air integrated, locking, 1 model 247974 and 247977                                       |
| 2<br>4 | 208610   | HOSE, air, coupled, 6-foot<br>FITTING, air, swivel | 1    |           | NXT031 CONTROL, air, locking, 85 psi, model 247978, 24E011   |
| 5      |          | WIRE, ground, assembly, with clamp                 | 1    | 11        | C38302 FITTING, nipple, CS, 1" npt, model 1 247977, 247978   |
| 6      | 223952   | ADAPTER, pump                                      | 1    | 12        | 208390 VALVE, ball 1   |
| 7      |          | VALVE, ball, 1" FBE, model 24797                   | 4 1  | 13        | 222776 KIT, repair, mounting (4.5 cm) 1  |
|        |          | VALVE, ball, 1", model 247977, 247978              | 1    | 14<br>16† | 244657 HOSE, fluid coupled, 6 foot 1<br>CE Identification label 1  |
| 8      | P29MCS   | SPUMP, 29:1, 3400/250 CS SD,<br>model 247974       | 1    |           |  |
|        | P55MCS   | 8 PUMP, 55:1, 6400/250 CS, model 247977            | 1    |           |  |
|        | P68MCS   | 5 PUMP, 68:1, 6400/200 CS, SD, model 247978        | 1    | †         | <b>Attention:</b> To comply with CE directives, the CE identification label must be affixed to the floor |
|        | P29DCS   | PUMP, 29:1, 3400/250 CS SD, model 24E008           | 1    |           | stand as shown. Permanently mark the date of assembly on the label.                                      |
|        | P55DCS   | PUMP, 55:1, 6400/250 CS, model 24E009              | 1    |           |  |

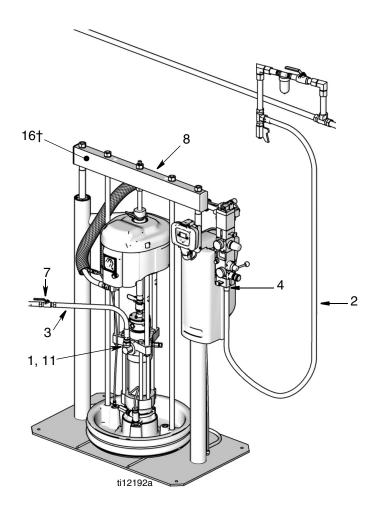
### Models: 247975 and 24E010 63:1- Floor Stand



| Ref. |          |                                |      |
|------|----------|--------------------------------|------|
| No.  | Part No. | Description                    | Qty. |
| 1    | 115262   | FITTING, elbow, adapter 90°    | 1    |
| 2    | 208610   | HOSE, air, coupled, 6-foot     | 1    |
| 4    | 157785   | FITTING, air, swivel           | 1    |
| 5    | 244524   | WIRE, ground, assembly, with   | 1    |
|      |          | clamp                          |      |
| 6    | 223952   | ADAPTER, pump                  | 1    |
| 7    |          | VALVE, ball, 1"                | 1    |
| 8    | P63MCS   | PUMP, 63:1, 3400/100 CS SD     | 1    |
|      |          | model 247975                   |      |
|      | P63DCS   | PUMP, 63:1, 3400/100 CS SD     | 1    |
|      |          | model 24E010                   |      |
| 9    | NXT031   | CONTROL, air, locking, 85 psi, | 1    |
|      |          | model 247978                   |      |
| 12   | 208390   | VALVE, ball                    | 1    |
| 13   |          | KIT, repair, mounting (4.5 cm) | 1    |
| 14   | 244657   |                                | 1    |
| 15   | 202965   | FITTING, union, adapter        | 1    |
| 16†  |          | CE Identification label        | 1    |

† **Attention:** To comply with CE directives, the CE identification label must be affixed to the floor stand as shown. Permanently mark the date of assembly on the label.

### Models: 247979 - RAM

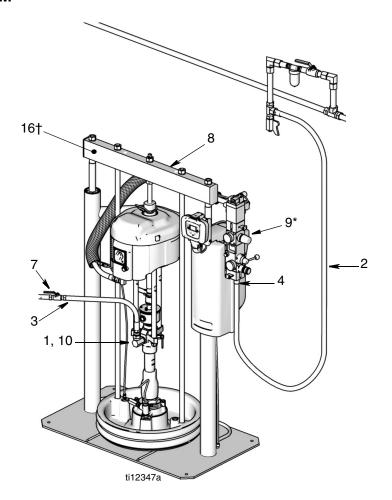


| Ref. |          |                               |      |
|------|----------|-------------------------------|------|
| No.  | Part No. | Description                   | Qty. |
| 1    | 119363   | FITTING, swivel               | 1    |
| 2    | 208610   | HOSE, air, coupled, 6-foot    | 1    |
| 3    | 115042   | HOSE, fluid, coupled, 6 foot  | 1    |
| 4    | 157785   | FITTING, air, swivel          | 1    |
| 7    | 512152   | VALVE, ball, 1" NPT(F)        | 1    |
| 8    | CM53BA   | SUPPLY UNIT, 14:1 smart, 3.0, | 1    |
|      |          | RAM, 200L                     |      |
| 11   | 116650   | COUPLING, 1" x 1-1/2"         |      |
| 16†  |          | CE Identification label       | 1    |

† **Attention:** To comply with CE directives, the CE identification label must be affixed to the tie beam as shown. Permanently mark the date of assembly on the label.

6 312863C

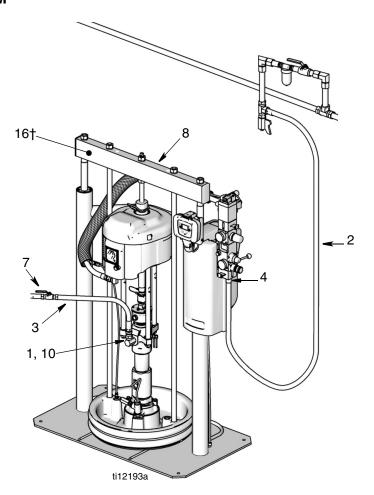
### Models: 247980 - RAM



| Ref. |              |                            |      |
|------|--------------|----------------------------|------|
| No.  | Part No. Des | scription                  | Qty. |
| 1    | 115262 FIT   | TING, union, adapter 90°   | 1    |
| 2    | 208610 HO    | SE, air, coupled, 6-foot   | 1    |
| 3    | 244657 HO    | SE, fluid, coupled, 6 foot | 1    |
| 4    | 157785 FIT   | TING, air, swivel          | 1    |
| 7    | 521477 VAL   | .VE, ball, 1"              | 1    |
| 8    | CM17BA SUI   | PPLY UNIT, 63:1            | 1    |
| 9*   | 120306 VAL   | .VE, safety, 85 psi        | 1    |
| 10   | 202965 FIT   | TING, union, adapter       | 1    |
| 16†  | CE           | Identification label       | 1    |

- † **Attention:** To comply with CE directives, the CE identification label must be affixed to the tie beam as shown. Permanently mark the date of assembly on the label.
- \* Do not use the Safety Valve 103347 included with item 8, Supply Unit CM17BA. Instead use item 9, the 85 psi, Safety Valve 120306.

### Models: 247981 - RAM



| Ref. |          |                               |      |
|------|----------|-------------------------------|------|
| No.  | Part No. | Description                   | Qty. |
| 1    | 115262   | FITTING, union, adapter 90°   | 1    |
| 2    | 208610   | HOSE, air, coupled, 6-foot    | 1    |
| 3    | 244657   | HOSE, fluid, coupled, 6 foot  | 1    |
| 4    | 157785   | FITTING, air, swivel          | 1    |
| 7    | 521477   | VALVE, ball, 1"               | 1    |
| 8    | CM2RBA   | ASUPPLY UNIT, 68:1 SMART, 3.0 | 1    |
|      |          | RAM 200                       |      |
| 10   | C38302   | FITTING, nipple, CS, 1" npt   | 1    |
| 16†  |          | CE Identification label       | 1    |

† **Attention:** To comply with CE directives, the CE identification label must be affixed to the tie beam as shown. Permanently mark the date of assembly on the label.

8 312863C

# **Notes**

# **Graco Standard Warranty**

Graco warrants all equipment referenced in this document which is manufactured by Graco and bearing its name to be free from defects in material and workmanship on the date of sale to the original purchaser for use. With the exception of any special, extended, or limited warranty published by Graco, Graco will, for a period of twelve months from the date of sale, repair or replace any part of the equipment determined by Graco to be defective. This warranty applies only when the equipment is installed, operated and maintained in accordance with Graco's written recommendations.

This warranty does not cover, and Graco shall not be liable for general wear and tear, or any malfunction, damage or wear caused by faulty installation, misapplication, abrasion, corrosion, inadequate or improper maintenance, negligence, accident, tampering, or substitution of non-Graco component parts. Nor shall Graco be liable for malfunction, damage or wear caused by the incompatibility of Graco equipment with structures, accessories, equipment or materials not supplied by Graco, or the improper design, manufacture, installation, operation or maintenance of structures, accessories, equipment or materials not supplied by Graco.

This warranty is conditioned upon the prepaid return of the equipment claimed to be defective to an authorized Graco distributor for verification of the claimed defect. If the claimed defect is verified, Graco will repair or replace free of charge any defective parts. The equipment will be returned to the original purchaser transportation prepaid. If inspection of the equipment does not disclose any defect in material or workmanship, repairs will be made at a reasonable charge, which charges may include the costs of parts, labor, and transportation.

THIS WARRANTY IS EXCLUSIVE, AND IS IN LIEU OF ANY OTHER WARRANTIES, EXPRESS OR IMPLIED, INCLUDING BUT NOT LIMITED TO WARRANTY OF MERCHANTABILITY OR WARRANTY OF FITNESS FOR A PARTICULAR PURPOSE.

Graco's sole obligation and buyer's sole remedy for any breach of warranty shall be as set forth above. The buyer agrees that no other remedy (including, but not limited to, incidental or consequential damages for lost profits, lost sales, injury to person or property, or any other incidental or consequential loss) shall be available. Any action for breach of warranty must be brought within two (2) years of the date of sale.

GRACO MAKES NO WARRANTY, AND DISCLAIMS ALL IMPLIED WARRANTIES OF MERCHANTABILITY AND FITNESS FOR A PARTICULAR PURPOSE, IN CONNECTION WITH ACCESSORIES, EQUIPMENT, MATERIALS OR COMPONENTS SOLD BUT NOT MANUFACTURED BY GRACO. These items sold, but not manufactured by Graco (such as electric motors, switches, hose, etc.), are subject to the warranty, if any, of their manufacturer. Graco will provide purchaser with reasonable assistance in making any claim for breach of these warranties.

In no event will Graco be liable for indirect, incidental, special or consequential damages resulting from Graco supplying equipment hereunder, or the furnishing, performance, or use of any products or other goods sold hereto, whether due to a breach of contract, breach of warranty, the negligence of Graco, or otherwise.

### FOR GRACO CANADA CUSTOMERS

The Parties acknowledge that they have required that the present document, as well as all documents, notices and legal proceedings entered into, given or instituted pursuant hereto or relating directly or indirectly hereto, be drawn up in English. Les parties reconnaissent avoir convenu que la rédaction du présente document sera en Anglais, ainsi que tous documents, avis et procédures judiciaires exécutés, donnés ou intentés, à la suite de ou en rapport, directement ou indirectement, avec les procédures concernées.

## **Graco Information**

For the latest information about Graco products, visit www.graco.com.

TO PLACE AN ORDER, contact your Graco distributor or call to identify the nearest distributor.

Phone: 612-623-6928 or Toll Free: 1-800-533-9655, Fax: 612-378-3590

All written and visual data contained in this document reflects the latest product information available at the time of publication.

Graco reserves the right to make changes at any time without notice.

Original instructions. This manual contains English. MM 312863

Graco Headquarters: Minneapolis International Offices: Belgium, China, Japan, Korea

**GRACO INC. P.O. BOX 1441 MINNEAPOLIS, MN 55440-1441** 

Copyright 2008, Graco Inc. is registered to ISO 9001 www.graco.com Revised March 2012